


RAILING GUIDE



TREX RAILING

What all the best decks are wearing

Introduction	4
Comparison Chart	14
Trex Signature® Railing	16
Product Options	20
Trex Transcend [®] Railing	26
Product Options	30
Trex Select [®] Railing	36
Product Options	38
Trex Decking & Railing Duos	40
Railing Enhancements	42
Product SKUs	
Trex Post Components	
Signature	46
Transcend ————	52
Select —	57
Trex [®] Outdoor Lighting [™]	59
Aluminum ADA Compliant Handrail ————	61
Aluminum Gates	63
Warranties	64
Tools	66
















Three lines, ENDLESS POSSIBILITIES

With railing options for all tastes and budgets, it's never been easier to make the Trex decision that's right for you[™]. Let these pages guide you through the selection process, whether railing is a major design feature of your project or the means to meeting building codes.





FORGET SEASONAL UPKEEP Our low-maintenance, high-performance railing needs no painting, sealing or staining.



TIMELESS DESIGN YOU CAN TRUST-AND TAILOR



ELIMINATE THE GUESSWORK

Pre-designed railing kits in our most popular looks keep things simple.



INNOVATE WITHOUT WASTE

All of our eco-friendly railing is made of a minimum of 40% recycled materials.



ENJOY PEACE OF MIND

Our code-compliant railing lines are backed by a 25-Year Limited Residential Warranty.





EFFORTLESS STYLE, EXCEPTIONAL STRENGTH





THE SIMPLE CHOICE FOR YOUR BACKYARD



RAILING considerations



THINK ABOUT STYLE

Our railing lines provide a range of styles to suit any home. Does yours lean traditional, modern or somewhere in between?



CHOOSE MATERIALS

The choice between an aluminum, composite and mixed materials look is a foundational design decision.



STAY WITHIN BUDGET

Determine what you're willing to spend and plan accordingly. We have an option for every wallet.



CONSIDER COMPLEXITY

Which will you prioritize for the project: more color and material options or an easier selection process?



ADD FEATURES & ENHANCEMENTS

Complete your outdoor area with cocktail railing, lighting, handrails, gates and more.



Classic White WT

Bronze BZ





EFFORTLESS STYLE, EXCEPTIONAL STRENGTH

Imagine top-tier durability and the refined beauty of negative space. Our four contemporary Trex Signature options feature powder-coated aluminum rails that resist fading and corrosion, as well as unique infills to frame the view.

Charcoal Black BK

Stainless Steel SS (mesh infill)

Glass (infill)











Classic White WT

Charcoal Black BK

Tree House TH

Vintage Lantern VL

ALUMINUM

Classic White WT

Bronze BZ

Charcoal Black BK






TIMELESS DESIGN YOU CAN TRUST-AND TAILOR



No other line offers the freedom to mix and match infill and rails like Trex Transcend. As strong and sturdy as its namesake decking, Transcend puts every color combination within reach. Get style-specific or eliminate the guesswork with pre-designed kits.









ALUMINUM

Classic White WT

Charcoal Black ΒК



THE SIMPLE CHOICE FOR YOUR BACKYARD

Why overthink what works? Trex Select streamlines the design process by combining composite rails with your choice of balusters. Now available in Classic and T-Rail configurations for an affordable, easy-to-install option perfect for any DIYer.





	ALUMINUM RAILING	ROD RAIL	MESH RAILING	GLASS RAILING					
	RAIL KITS								
POSTS & RAILS		Alum	inum ¹						
INFILLS	Square aluminum balusters OR Round aluminum balusters ²	Aluminum rods	Mesh panel	Glass panel ³					
AVAILABLE COLORS	3	3	2	2					
CURVABLE ⁴									
COCKTAIL RAIL ⁵									
COST	\$\$-\$\$\$								
STYLE	MODERN								

RAIL KITS		CUSTO			
	Composite				
	Round alumin O Square compo	R			
Composite: 3 Aluminum: 1		Compo Alumir			
~		(
~					
	\$\$-	\$\$\$			
	TRADITIONAL				


⁵A cocktail rail uses Trex Transcend or Select deck boards to turn your railing into an additional surface for drinks and more. All deck boards sold separately. Not compatible with Select T-Rail. ⁶ Select Railing kits with square composite balusters are only offered with T-Rail configurations.

¹Rails also compatible with composite Trex Post Components.

² Signature Aluminum Railing with round aluminum balusters is only available in Charcoal Black.

³ To complete your rail section, visit glass.trex.com ⁴ See trex.com for more information on curving Trex Railing.





Trex Select[®] RAILING

Composite

Round aluminum balusters OR Square composite balusters⁶

1

STANDARD

\$



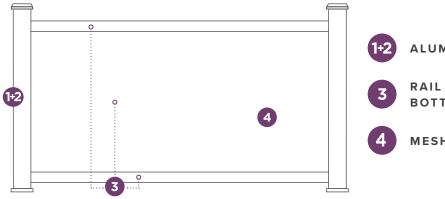
Look A: Aluminum Posts

Keep it consistent with aluminum posts and rails, available in three powder-coated colors.



Look B: Composite Posts

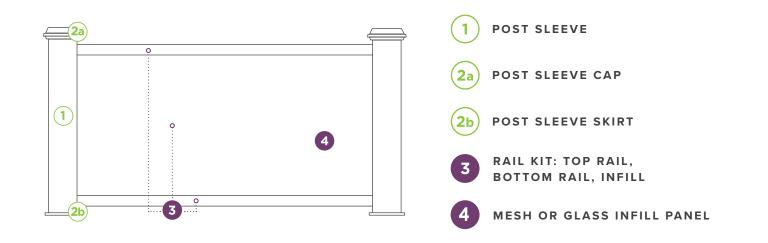
Create a mixed materials look with Trex Post Components and aluminum rails. The addition of composite allows for even more color combinations.



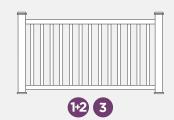


RAIL KIT: TOP RAIL, **BOTTOM RAIL, INFILL**

MESH OR GLASS INFILL PANEL

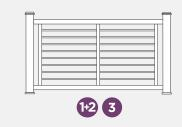


ALUMINUM RAILING



MESH RAILING

ROD RAIL





First color denotes rails: second color denotes infill.

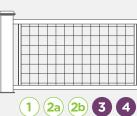
GLASS RAILING



ALUMINUM RAILING



MESH RAILING



COLORS:

ΒZ

BK




Mesh is 316 mill-finish stainless steel.





18



COLORS:

ΒZ

WT

вк

COLORS: WT ΒK

1+2 3 4

TREX SIGNATURE RAILING





Product Options

LOOK A

Continue with Step 1+2 to pick your aluminum posts.

LOOK B

Jump to Steps 1, 2a and 2b on page 22 to pick your composite posts.

STEP 1+2: PICK AN ALUMINUM POST STYLE



Use for a traditional aluminum post look.

ALUMINUM POST



Heights 37", 43" 53"

Applications Horizontal Stair



WT ΒZ BK

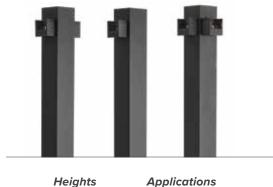


 $\ensuremath{^*\text{Stair}}$ crossover applications can only be achieved with the use of a swivel crossover bracket. See page 51 (item# XX25RCSWSCBKTAL).



Heights **Applications** 63" Horizontal





37", 43" Horizontal





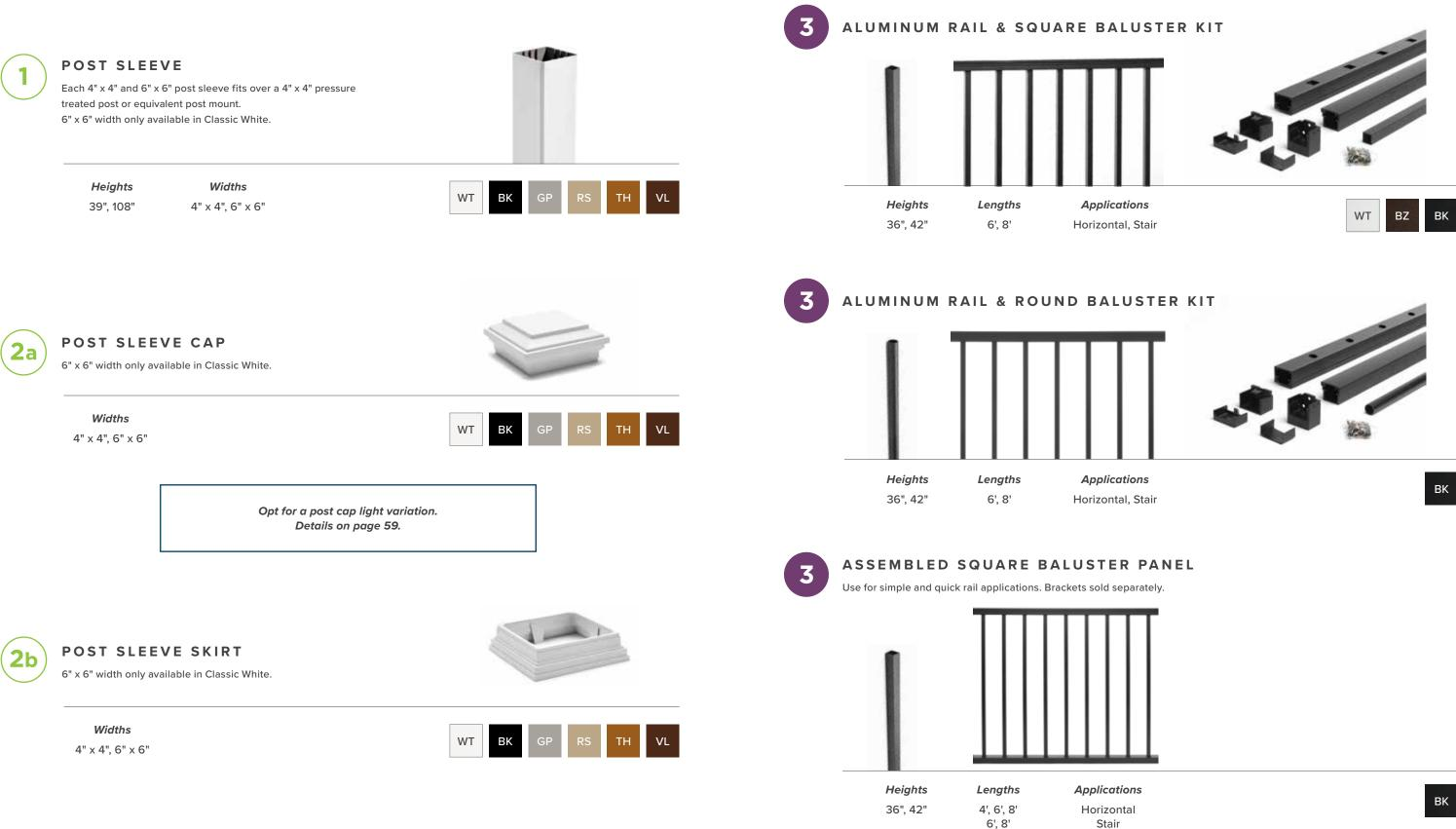


Brackets Line, End, Corner

BK

Simplify Step 3 by choosing Assembled Square Baluster Panels, shown on page 23.

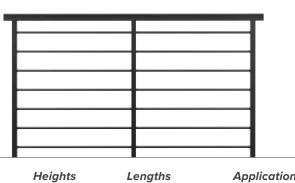
STEPS 1, 2A, 2B: PICK A COMPOSITE POST STYLE



STEP 3: GO WITH A RAIL KIT







Heights 36", 42"

Applications 6', 8' Horizontal, Stair



BZ BK BK PL PL BK


First color denotes rails; second color denotes infill.



3

MESH RAIL KIT

Mesh infill sold separately. Continue to Step 4 to complete your build.



6', 8'

Heights 36", 42"

Lengths Applications Horizontal, Stair



GLASS RAIL KIT


Glass infill sold separately. Continue to Step 4 to complete your build.



Applications Lengths 6' Horizontal



STEP 4: MESH & GLASS INFILL PANELS



Heights Lengths 36", 42" 6', 8'

Applications Horizontal, Stair

GLASS INFILL PANEL

Visit glass.trex.com to order custom glass panels to complete your build.

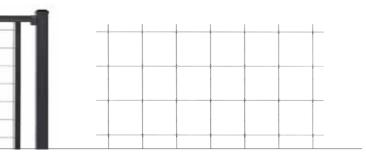


Additional Specs

36" (914 mm) high rail: 1/4" x 32-5/16" x 67" max. (6 mm x 821 mm x 1702 mm) 42" (1067 mm) high rail: 1/4" x 38-5/16" x 67" max. (6 mm x 973 mm x 1702 mm)

> Want an additional surface for drinks, planters and more? Add a cocktail rail using Transcend or Select deck boards. For installation, see Cocktail Rail Bracket on page 50. Not compatible with Signature Glass Railing.

3



SS





Traditional style made simple WITH RAIL KITS

A Transcend rail kit includes composite top and bottom rails and your choice of square composite or round aluminum balusters. That means:

Fewer steps in your selection and ordering processes

KIT 1: RAIL & SQUARE COMPOSITE BALUSTER









Railing componentry all in one box*

Pre-designed in our most popular looks





A cocktail rail kit allows for a Transcend or Select deck board** to be installed on top of a Universal top/bottom rail, creating the perfect flat surface for beverages, planters and more.

Cocktail rail kits only available with rails in WT with round aluminum balusters in BK.

*Post sleeve, cap and skirt sold separately. **All deck boards sold separately.

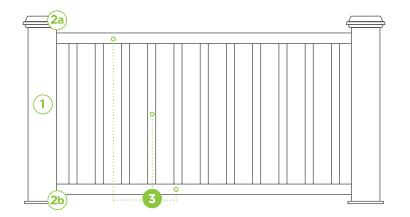
Look A: Rail Kit

Available in our most popular composite hues, a Transcend kit simplifies decision making.

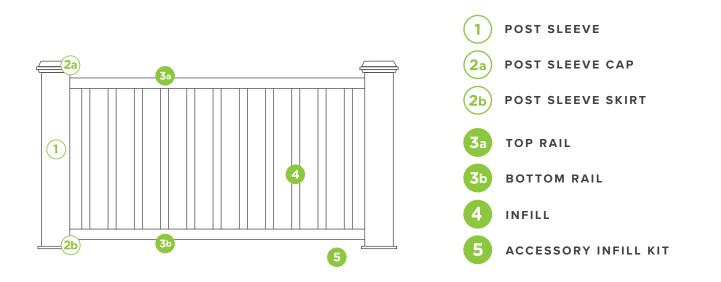


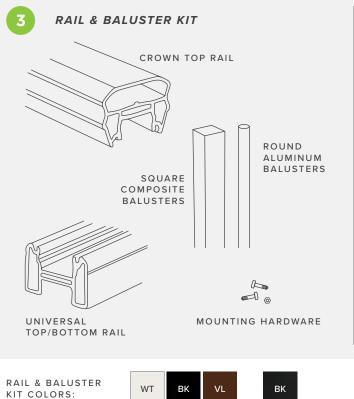
Look B: Custom Build

To choose from our full suite of colors and additional baluster options, go custom.



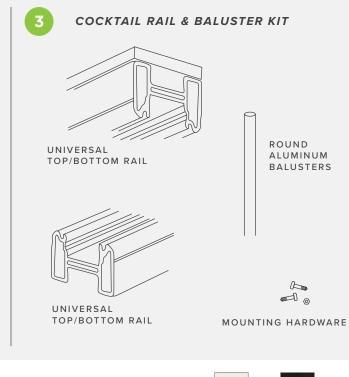






Composite

Aluminum



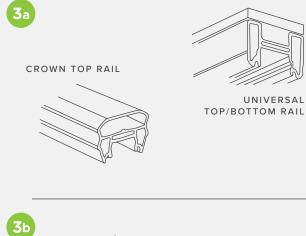
COCKTAIL RAIL & BALUSTER KIT COLORS:



Aluminum

WT

Composite



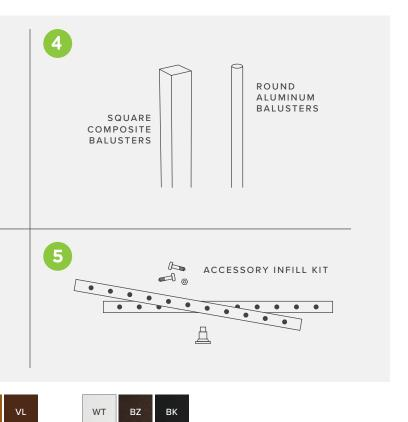
UNIVERSAL

TOP/BOTTOM RAIL

CUSTOM COLORS:

WT BK Composite





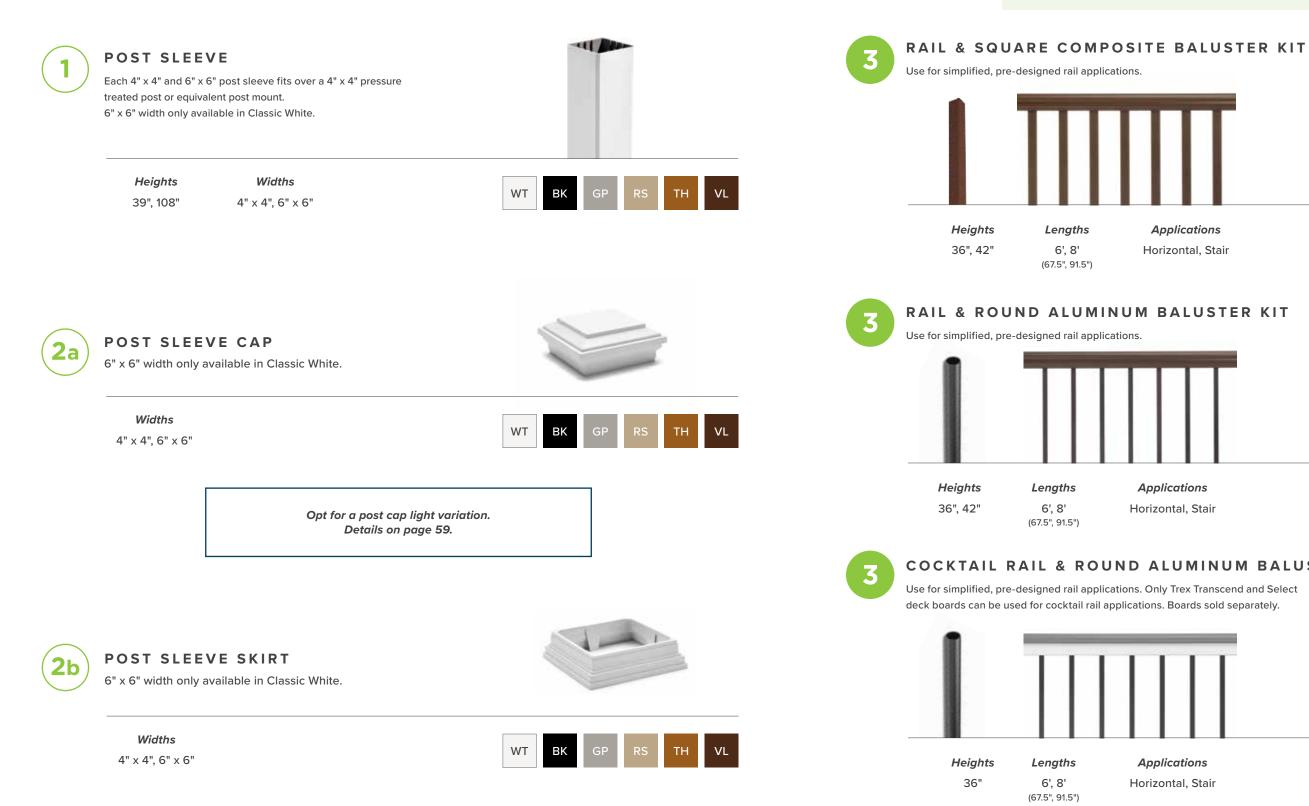
Aluminum

Product Options

STEPS 1, 2A, 2B: PICK A POST STYLE

LOOK A

Simply continue with Step 3 to complete your kit look.



LOOK B Jump to Steps 3a and 3b on the next page to build your custom look.

STEP 3: GO WITH A RAIL KIT





Applications Horizontal, Stair

WT ΒK VL



Applications Horizontal, Stair




COCKTAIL RAIL & ROUND ALUMINUM BALUSTER KIT



Applications Horizontal, Stair



WΤ




32 PLEASE REFER TO SKU PAGES FOR ACTUAL DIMENSIONS.

STEP 5: SELECT AN ACCESSORY INFILL KIT



SQUARE COMPOSITE BALUSTER INFILL KIT

Use this hardware to assemble a railing section consisting of square composite balusters.







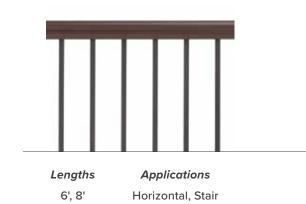






ROUND ALUMINUM BALUSTER INFILL KIT

Use this hardware to assemble a railing section consisting of round aluminum balusters.







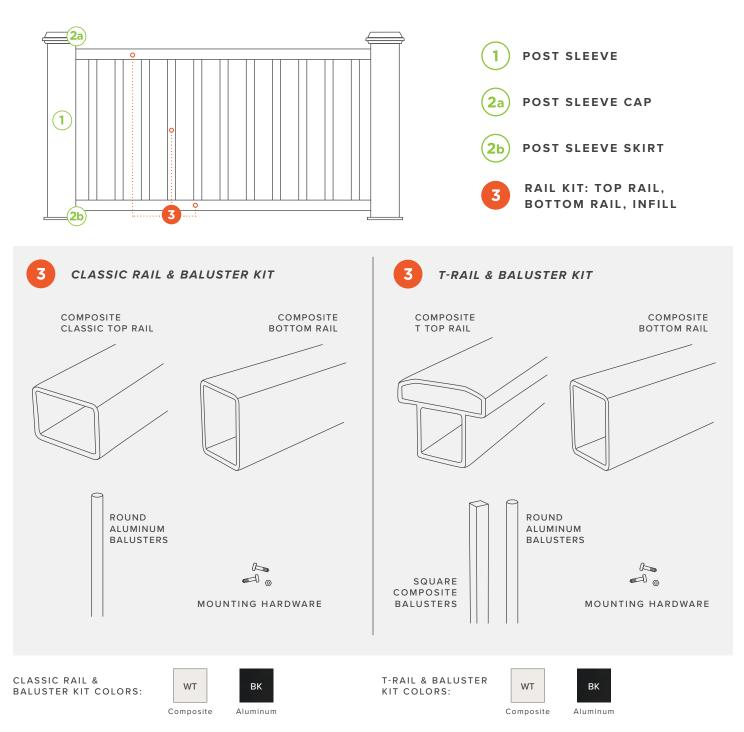
TrexSelect[®]

RAILING



The Standard Look

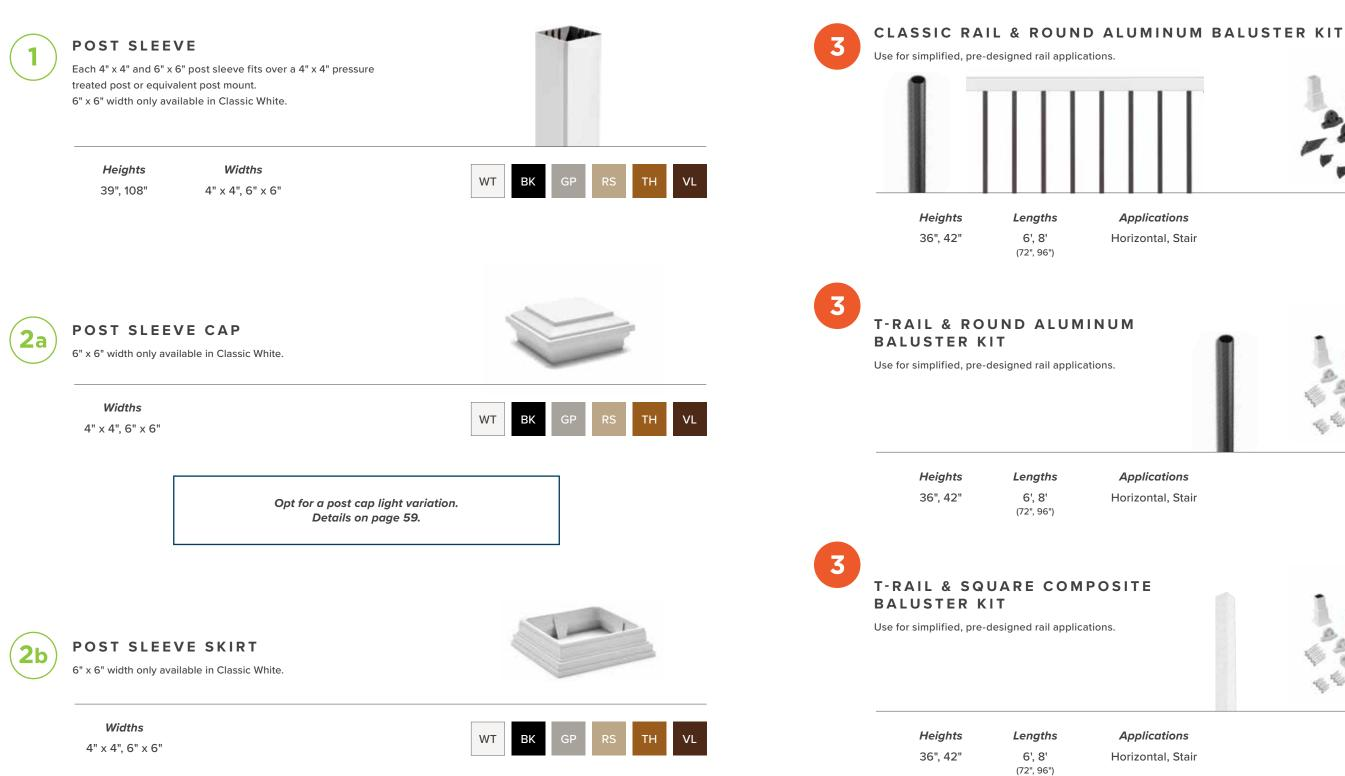
Trex Select Classic and T-Rail offer two top rail looks in one neutral color–Classic White. Simply choose your preferred baluster look to select your kit.





Product Options

STEPS 1, 2A, 2B: PICK A POST STYLE



STEP 3: GO WITH A RAIL KIT





WT

WT



The ultimate railing shortcut


TREX DECKING & RAILING DUOS

Trex created Decking & Railing Duos to simplify your planning process. Our design team perfectly matched **three unique railing looks** to each of our composite board colors. The result? More than 60 unique ensembles, all accompanied with a thorough list of materials that makes ordering easy.

Take a look at the three options we curated for Transcend Spiced Rum decking.

Visit **trex.com/duos** to see each and every combination.

40







featuring: Transcend Spiced Rum Decking & Railing Duo SR-3



TREX RAILING enhancements

Whether you want to brighten your outdoor space or ensure it's accessible, a few add-ons can truly elevate a deck. Our enhancements are just as durable and design-minded as our railing.

ALUMINUM ADA-COMPLIANT HANDRAIL

STRENGTH, DURABILITY & ACCESSIBILITY

Compatible with every Trex railing option, our sturdy aluminum handrail features a durable, powder-coated finish that resists fading and corrosion.

Find product specifications on page 61.



OUTDOOR LIGHTING

HOW SPACES GO FROM INVISIBLE TO INVITING Our soft white, energy-efficient LED lighting includes post cap lights, recessed deck lights, stair risers and more, all backed by a limited warranty.

Discover lighting options compatible with every Trex railing line on page 59.







ALUMINUM GATES

ENTER SUPERIOR SECURITY

Our powder-coated aluminum gates add secure entrances to any outdoor space and can be easily customized up to 48" wide.

See color and baluster options on page 63.

TREX POST COMPONENTS

POST SLEEVE 1

COMPONENT		DIMENSIONS	ITEM #	COLORS
Post Sleeve		4" x 4" x 39" Composite Post Sleeve Actual external dimensions: 4.45 in x 4.45 in x 40 in (113 mm x 113 mm x 101 cm)		WT BK GP
includes i post sleeve.		4" x 4" x 108" Composite Post Sleeve Actual external dimensions: 4.45 in x 4.45 in x 108 in (113 mm x 113 mm x 274 cm)	XX0404108APS	RS TH VL
		6" x 6" x 39" Composite Post Sleeve Actual external dimensions: 5.5 in x 5.5 in x 39 in (139 mm x 139 mm x 990 mm)	WT060639APS	N/T
		6" x 6" x 108" Composite Post Sleeve Actual external dimensions: 5.5 in x 5.5 in x 108 in (139 mm x 139 mm x 274 cm)	WT0606108APS	- WT

(**2**a) POST SLEEVE CAP

COMPONENT		DIMENSIONS	ITEM #	COLORS
Post Sleeve Cap Includes 1 post sleeve cap. Also available with LED lighting. See page 59.	es 1 post sleeve cap. ailable with	Flat 4" x 4" Composite Post Sleeve Cap Actual internal dimensions: 4.55 in x 4.55 in (115 mm x 115 mm)	PXXSQCAP4X4	WT BK GP RS TH VL
		Flat 6" x 6" Composite Post Sleeve Cap Actual internal dimensions: 5.55 in x 5.55 in (140 mm x 140 mm)	PWTSQCAP6X6	WT

POST SLEEVE SKIRT (2b)

COMPONENT	DIMENSIONS	ITEM #	COLORS
Post Sleeve Skirt Includes 1 post sleeve skirt.	4" x 4" Composite Post Sleeve Skirt Actual internal dimensions: 4.55 in x 4.55 in (115 mm x 115 mm)	PXXSKIRT4X4	WT BK GP RS TH VL
	6" x 6" Composite Post Sleeve Skirt Actual internal dimensions: 5.55 in x 5.55 in (140 mm x 140 mm)	PWTSKIRT6X6	WT

ACCESSORIES

COLORS	COMPONENT	DESCRIPTION	ITEM #	COLORS
WT BK GP RS	Aluminum Surface Mount Post Includes 2 aluminum inserts with set screws and (1) 2.5" IRC-compliant	The Surface Mount Post is an alternative to a traditional wood post under the post sleeve. It is designed to be used on either decks or concrete	ALPOSTMOUNT36	n/a
TH VL	aluminum post with base. Mounting hardware sold separately.	surfaces. Actual external dimensions of insert: 3.75 in x 3.75 in x 7 in (95 mm x 95 mm x 177 mm)	ALPOSTMOUNT42	11/1
WT	Aluminum Surface Mount Post Hardware Includes hardware for 2.5" Trex Signature surface mount posts, 1 aluminum backer plate, 4 HG carriage bolts and 4 HG washers and nuts.	Designed specifically to connect the 36" or 42" Trex Surface Mount Post to a wood substructure.	ALPOSTHWDECK	n/a
WT BK GP RS TH VL	Aluminum Joist Mount Post Includes (1) 63" aluminum post (cut-to-length), 2 aluminum inserts with set screws, (2) 1/2" HG bolts, washers and nuts, 1 bolt spacing template and (16) 316 SS screws.	For use with all Trex railing heights and 4" x 4" and 6" x 6" Trex composite post sleeves. Actual external dimensions of insert: 3.75 in x 3.75 in x 7 in (95 mm x 95 mm x 177 mm)	CPJMNTPOST63	n/a



TREX POST COMPONENTS

Consult your local building department for project design and material specification review.

TREX SIGNATURE RAILING

1+2 POSTS, CAPS & SKIRTS

COMPONENT	ORIENTATION	DIMENSIONS	ITEM #	COLORS
Aluminum Post	Horizontal	2.5" x 2.5" x 37" Post	XXAL252537RCAP	
Includes post, cap and skirt.	Holizolitai	2.5" x 2.5" x 43" Post	XXAL252543RCAP	WT BZ BK
<u>م</u>	Stair	2.5" x 2.5" x 53" Post	XXAL252553RCAP	
Aluminum Crossover Post	Horizontal	2.5" x 2.5" x 36" Crossover Post	XXAL252536RCCP	WT BZ
premounted crossover bracket and skirt.	TIONZONIAI	2.5" x 2.5" x 42" Crossover Post	XXAL252542RCCP	ВК
Aluminum Joist Mount Post Includes post, cap, skirt, hardware and spacing template. For use with steel deck framing or wood framing.	Horizontal	2.5" x 2.5" x 63" Joist Mount Post	XXJMNTPOST63	WT BZ BK
Aluminum Post	Line	2.5" x 2.5" x 37" Post with Brackets	BKAL252537RCAPLINE	
with Premounted Brackets Includes post with premounted	Line	2.5" x 2.5" x 43" Post with Brackets	BKAL252543RCAPLINE	
brackets, cap and skirt.	End	2.5" x 2.5" x 37" Post with Brackets	BKAL252537RCAPEND	ВК
		2.5" x 2.5" x 43" Post with Brackets	BKAL252543RCAPEND	
	Corner	2.5" x 2.5" x 37" Post with Brackets	BKAL252537RCAPCNR	
	Comer	2.5" x 2.5" x 43" Post with Brackets	BKAL252543RCAPCNR	

Dimensions above are nominals. See below for actuals and metrics.

2.5 in x 2.5 in x 36 in (63 mm x 63 mm x 914 mm) 2.5 in x 2.5 in x 37 in (63 mm x 63 mm x 939 mm) 2.5 in x 2.5 in x 42 in (63 mm x 63 mm x 106 cm)

2.5 in x 2.5 in x 43 in (63 mm x 63 mm x 109 cm) 2.5 in x 2.5 in x 53 in (63 mm x 63 mm x 134 cm) 2.5 in x 2.5 in x 63 in (63 mm x 63 mm x 160 cm)

TREX SIGNATURE RAILING

3 RAIL KITS

COMPONENT	ORIENTATION	DIMENSIONS	ITEM #	COLOI
Aluminum Rail &		6' x 36" Rail & Baluster Kit	XXAS0636HRK	
Square Baluster Kit		8' x 36" Rail & Baluster Kit	XXAS0836HRK	
Includes top rail, bottom rail, balusters and mounting and support hardware.	Horizontal	6' x 42" Rail & Baluster Kit	XXAS0642HRK	
		8' x 42" Rail & Baluster Kit	XXAS0842HRK	WT
		6' x 36" Rail & Baluster Kit	XXAS0636SRK	BZ BK
		8' x 36" Rail & Baluster Kit	XXAS0836SRK	
	Stair	6' x 42" Rail & Baluster Kit	XXAS0642SRK	
		8' x 42" Rail & Baluster Kit	XXAS0842SRK	
Aluminum Rail &		6' x 36" Rail & Baluster Kit	BKAR0636HRK	
Round Baluster Kit		8' x 36" Rail & Baluster Kit	BKAR0836HRK	
Includes top rail, bottom rail, balusters and mounting and support hardware.	Horizontal	6' x 42" Rail & Baluster Kit	BKAR0642HRK	
· >		8' x 42" Rail & Baluster Kit	BKAR0842HRK	- BK
	Stair	6' x 36" Rail & Baluster Kit	BKAR0636SRK	
		8' x 36" Rail & Baluster Kit	BKAR0836SRK	
		6' x 42" Rail & Baluster Kit	BKAR0642SRK	
		8' x 42" Rail & Baluster Kit	BKAR0842SRK	
Aluminum Assembled		4' x 36" Assembled Panel	BKAS0436HRPNL	
Square Baluster Panel Includes a preassembled panel of		6' x 36" Assembled Panel	BKAS0636HRPNL	
railing with square balusters. Mounting hardware sold separately.	Horizoptal	8' x 36" Assembled Panel	BKAS0836HRPNL	
mounting hardware sold separately.	Horizontal	4' x 42" Assembled Panel	BKAS0442HRPNL	
		6' x 42" Assembled Panel	BKAS0642HRPNL	
		8' x 42" Assembled Panel	BKAS0842HRPNL	BK
		6' x 36" Assembled Stair Panel	BKAS0636SRPNL	
	Chair	6' x 42" Assembled Stair Panel	BKAS0642SRPNL	
	Stair	8' x 36" Assembled Stair Panel	BKAS0836SRPNL	
		8' x 42" Assembled Stair Panel	BKAS0842SRPNL	

Dimensions above are nominals. See below for actuals and metrics.

4' x 36": 48 in x 36 in (122 cm x 914 mm) 6' x 36": 72 in x 36 in (182 cm x 914 mm) 8' x 36": 96 in x 36 in (243 cm x 914 mm) 4' x 42": 48 in x 42 in (122 cm x 106 cm) 6' x 42": 72 in x 42 in (182 cm x 106 cm)

XX=COLOR PREFIX

8' x 42": 96 in x 42 in (243 cm x 106 cm)

TREX SIGNATURE RAILING

RAIL KITS (continued) 3

	COMPONENT	ORIENTATION	DIMENSIONS	ITEM #	COLORS
	Rod Rail Kit		6' x 36" Rod Rail Kit	XXXXROD0636HRK	
	Includes top rail, bottom rail, rods and mounting and support hardware.	Horizontal	8' x 36" Rod Rail Kit	XXXXROD0836HRK	
R A I L		HOHZOHILAI	6' x 42" Rod Rail Kit	XXXXROD0642HRK	
			8' x 42" Rod Rail Kit	XXXXROD0842HRK	BKPL BZPL
ROD			6' x 36" Rod Rail Kit	XXXXROD0636SRK	BKBK
		Stair	8' x 36" Rod Rail Kit	XXXXROD0836SRK	First color denotes rails; second color denotes infill.
		Stall	6' x 42" Rod Rail Kit	XXXXROD0642SRK	denotes mini.
			8' x 42" Rod Rail Kit	XXXXROD0842SRK	
	Mesh Rail Kit		6' x 36" Mesh Railing Kit	XXA0636PNLHRK	
	Includes top rail, bottom rail, foot block, verticals, anti-rattle gaskets, hardware and bracket pack. Mesh infill sold separately.	Horizontal	8' x 36" Mesh Railing Kit	XXA0836PNLHRK	BZ BK
ს 2			6' x 42" Mesh Railing Kit	XXA0642PNLHRK	
AILIN			8' x 42" Mesh Railing Kit	XXA0842PNLHRK	
с Н		Stair	6' x 36" Mesh Railing Kit	XXA0636PNLSRK	
S Ш Ш			8' x 36" Mesh Railing Kit	XXA0836PNLSRK	
			6' x 42" Mesh Railing Kit	XXA0642PNLSRK	
			8' x 42" Mesh Railing Kit	XXA0842PNLSRK	
GLASS RAILING	Glass Rail Kit Includes top rail, bottom rail, foot block, hardware and bracket pack. To complete your rail section, visit glass.trex.com	Horizontal	6' Glass Railing Kit	XXA06HGLRK	WT BK

TREX SIGNATURE RAILING

4 INFILL PANEL

	COMPONENT	ORIENTATION	DIMENSIONS	ITEM #	COLORS
			6' x 36" Mesh Panel	SSMESH0636HZ	
	Mesh Panel	Horizontal	8' x 36" Mesh Panel	SSMESH0836HZ	_
Е	Includes 316L stainless steel mesh panel. For use with Trex Signature Mesh Rail Kit.		8' x 42" Mesh Panel	SSMESH0842HZ	SS
A N E	· - · · · · · · · · · · · · · · · · · ·	Stair	Universal 316L Mesh Panel	SSMESHUNIVST	
٩.				-	
E S H			PANEL A (WIDTH)	B C (HEIGHT) (CROSS-HATCI	HING)
Σ			6' x 36" Horizontal 64"	32.375"	
	В		8' x 36" Horizontal 88"	32.375" 4"	
		C L	8' x 42" Horizontal 88"	38.375"	
			8' x 42" Stair 108.1875	" 36.1875"	
	————— A —————				
P A N E L	Glass Panel	Horizontal	for 36" Rail Height	To source your infill	oanel,
GLASS	For use with Trex Signature Glass Rail Kit.	HUHZUHLAI	for 42" Rail Height	visit glass.trex.cc	m

Dimensions above are nominals. See below for actuals and metrics.

6' x 36": 64 in x 32.375 in (162 cm x 822 mm)	8' x 42": 88 in x 38.375 in (223 c
8' x 36": 88 in x 32.375 in (223 cm x 822 cm)	Universal 316: 108.1875 in x 36.1

ACCESSORIES


COMPONENT	DESCRIPTION	ITEM #	COLORS
IRC Aluminum Mounting Plate & Hardware Includes hardware for 2.5" IRC Trex Signature surface mount posts, 1 aluminum backer plate, 4 HG carriage bolts and 4 HG washers and nuts.	Surface mount post attachment hardware for wood substructure used to achieve IRC-compliant post attachment.	ALPOSTHWDECK	n/a
Concrete Post Mount Kit Includes (4) 3/8" x 3-3/4" (9.5 mm x 76 mm) expansion anchors, 4 flat washers and 4 hex nuts.	Surface mount post attachment hardware for concrete used to achieve IRC-compliant post attachment.	ALPOSTHWCONC	n/a

Dimensions above are nominals. See below for actuals and metrics.

 6' x 42": 72 in x 42 in (182 cm x 106 cm)
 8' x 42": 96 in x 42 in (243 cm x 106 cm)

 6': 72 in (182 cm)
 8' x 42": 96 in x 42 in (243 cm x 106 cm)

6' x 36": 72 in x 36 in (182 cm x 914 mm) 8' x 36": 96 in x 36 in (243 cm x 914 mm)



3 cm x 974 cm) 6.1875 in (274 cm x 919 mm)

TREX SIGNATURE RAILING

ACCESSORIES (continued)

COMPONENT	DESCRIPTION	ORIENTATION	ITEM #	COLORS	
Fascia Mount Bracket - Wood Framing Includes fascia mount bracket.	Required for the mounting of Trex Signature joist mount post; for fascia mount applications only.	n/a	XXFMNTWOOD	WT BZ BK	
Fascia Mount Post - Corner Kit Includes fascia mount bracket and hardware for 2.5" Trex Signature joist mount post.	Mounting bracket and hardware for joist mount double-corner posts, used for fascia-mounted Trex Signature railing installations. Fascia mount brackets also required. For wood frames only.	n/a	XXCORNERFMNTWOOD	WT BZ BK	
Rod Rail Vertical Cut Kits			XX36RODHVERTK		
Includes end verticals, anti-rattle straws	Use as an accessory for cut rod rail kit sections.	Horizontal	XX42RODHVERTK	BK PL	
and mounting hardware.	Brackets not included.		XX36RODSVERTK		
		Stair	XX42RODSVERTK		
Mesh Rail Vertical Cut Kits			XX36MSHHVERTK	BZ BK	
Includes vertical supports, vertical gaskets,	Use as an accessory for cut mesh rail kit sections.	Horizontal	XX42MSHHVERTK		
L-brackets and hardware.	Includes 1 bracket pack.		XX36MSHSVERTK		
		Stair	XX42MSHSVERTK		
Trex Signature Bracket Templates Includes 1 reusable template.	Simplify bracket placement when installing Trex Signature aluminum railing with 4" x 4" Trex composite post sleeves.		SIGTEMP4X4SLEEVE		
() () becievaire	Simplify bracket placement when installing Trex Signature aluminum posts.	Horizontal	SIGTEMPIRCPOST	- n/a	
Cocktail Rail Bracket Includes 10 brackets and 40 color-matched screws.	Mounting hardware to attach a deck board or 2" x 4" cocktail rail to the top rail of Trex Signature rail kits. Only Trex Transcend and Select deck boards can be used. Not compatible with Signature Glass.	n/a	XXCTBKTAL10PK	WT BZ BK	

TREX SIGNATURE RAILING

ACCESSORIES (continued)

COMPONENT	DESCRIPTION	ORIENTATION	ITEM #	COLO
Fixed Bracket Includes 2 top rail brackets with covers, 2 bottom rail	Brackets with tabs removed to work with assembled panels, glass railing and mesh	Horizontal	XXFHBKTALPNL	WT BZ
brackets with covers, 1 fastener pack and (2) 3M VHB adhesive tabs.	railing.	Stair	XXFSBKTAL	BK
Swivel Bracket		Horizontal	XXSWHBKTAL	wī
1 top and 1 bottom, 2 fastener covers and 1 fastener pack.	Use for angled applications to achieve up to a 45° angle off the post.	Stair	XXSWSBKTAL	- BZ BK
Compound Swivel Bracket Includes 2 compound swivel brackets: 1 top and 1 bottom, 2 fastener covers and 1 fastener pack.	Use for applications where maximum bracket flexibility is required, such as flared stair railing. Use in place of fixed stair brackets.	d Stair	XXCPDSWBKTAL	WT BZ BK
Crossover Bracket Includes crossover bracket, cover and mounting hardware.	Use to create continuously graspable top rail on horizontal sections. Bracket is included on horizontal crossove posts (see page 46).	Horizontal r	XX25FHCBKTAL	W1 BZ BK
90° Crossover Bracket Includes crossover bracket, cover and mounting hardware.	Use to create continuously graspable top horizontal rails along a 90° turn in the railing.	Horizontal	XX90FHCBKTAL	W ⁻ BZ Bk
Signature Rail End Cap Includes 1 end cap.	Aluminum end cap designed to cover Signature Railing end when rails are not terminated at the post.	Horizontal	XXXOVERENDCAP	W1 BZ BK
Swivel Crossover Bracket Includes 1 swivel crossover bracket and 2 post-to-bracket fasteners.	Use to maintain an uninterrupted top rail down stairs. Internal nut loosens to allow various angles.	Stair	XX25RCSWSCBKTAL	WT BZ BK
Aluminum Foot Block Includes 1 foot block, anchor and fastener.	Use to reinforce the bottom rail. Required for 8' sections.	Horizontal	XXALFTBLK	WT BZ BK
Extended Aluminum Foot Block Includes 1 foot block, anchor and fastener.	Use for stairs or unique situations when rai heights differ. This cut-to-length accessory will provide extra reach and support to the rail section.	n/a	XXAL08FTBLK	WT BZ Bk
Touch-up Pen Includes 1 touch-up pen.	If you scratch a Trex Signature aluminum rail, use these touch-up pens to make the issue disappear.	n/a	XXTOUCHUPPEN	WT BZ Bk

TREX TRANSCEND RAILING

RAIL KITS

	COMPONENT	ORIENTATION	DIMENSIONS	ITEM #	COLORS
E R S	Rail & Square Composite Baluster Kit		6' x 36" Rail & Baluster Kit	XX0636HRK	
S ⊤	Includes Crown top rail, Universal top/ bottom rail, square composite balusters,	Horizontal	8' x 36" Rail & Baluster Kit	XX0836HRK	WT BK
ALU	baluster spacers, adjustable foot block and mounting hardware.	Honzontar	6' x 42" Rail & Baluster Kit	XX0642HRK	VL
Ш Ш	Color option indicates rails and balusters.		8' x 42" Rail & Baluster Kit	XX0842HRK	
O S I T			6' x 36" Rail & Baluster Kit	WT0636SRK	WT
C O M P O		Stair	8' x 36" Rail & Baluster Kit	XX0836SRK	WT BK
			8' x 42" Rail & Baluster Kit	XX0842SRK	VL
R S	Rail & Round Aluminum Baluster Kit		6' x 36" Rail & Baluster Kit	XXRD0636HRK	
USTE	Includes Crown top rail, Universal top/ bottom rail, round aluminum balusters, baluster spacers, adjustable foot block and	Horizontal	8' x 36" Rail & Baluster Kit	XXRD0836HRK	
BALU	Color option indicates rails. Round aluminum balusters come in Charcoal Black.		6' x 42" Rail & Baluster Kit	XXRD0642HRK	WT
M N			8' x 42" Rail & Baluster Kit	XXRD0842HRK	BK VL
ALUMIN		Stair	8' x 36" Rail & Baluster Kit	XXRD0836SRK	
ALL			8' x 42" Rail & Baluster Kit	XXRD0842SRK	
COCKTAIL RAIL	Cocktail Rail & Round Aluminum Baluster Kit Includes 2 Universal top/bottom rails, round aluminum balusters, baluster spacers, adjustable foot block and mounting hardware.	Horizontal	6' x 36" Cocktail Rail & Baluster Kit	WTRD0636HRKCKTL	
	Color option indicates rails. Round aluminum balusters come in Charcoal Black. Only Trex Transcend and Select deck boards can be used for cocktail rail application.	t deck boards can	8' x 36" Cocktail Rail & Baluster Kit	WTRD0836HRKCKTL	WT
		Stair	8' x 36" Cocktail Rail & Baluster Kit	WTRD0836SRKCKTL	

3a TOP RAILS



3b BOTTOM RAILS COMPONENT Universal Top/Bottom Rail Includes 1 Universal top/bottom rail. 8'

Dimensions above are nominals. See below for actuals and metrics. 6': 67.5 in (171 cm) 8': 91.5 in (232 cm)

Dimensions above are nominals. See below for actuals and metrics.

6' x 42": 67.5 in x 42 in (171 cm x 106 cm)

6' x 36": 67.5 in x 36 in (171 cm x 914 mm) 8' x 36": 91.5 in x 36 in (232 cm x 914 mm) 8' x 42": 91.5 in x 42 in (232 cm x 106 cm)

TREX TRANSCEND RAILING

DIMENSIONS	ITEM #	COLORS
6' Crown Top Rail	XXCROWNTR06	WT BK GP
8' Crown Top Rail	XXCROWNTR08	RS TH VL
6' Universal Top Rail	XXUNIVTBR06	WT BK GP
8' Universal Top Rail	XXUNIVTBR08	RS TH VL

DIMENSIONS	ITEM #	COLORS
6' Universal Bottom Rail	XXUNIVTBR06	WT BK GP
8' Universal Bottom Rail	XXUNIVTBR08	RS TH VL

TREX TRANSCEND RAILING

INFILLS

	COMPONENT	ORIENTATION	DIMENSIONS	ITEM #	COLORS
POSITE	Square Composite Balusters	n/a	Balusters for 36" Rail Height <i>16 pack</i>	XX020230SBK	WT BK GP
C O M	Includes 16 square composite balusters.	n/a	Balusters for 42" Rail Height <i>16 pack</i>	XX020236SBK	RS TH VL
M U N I	Round Aluminum Balusters	n/a	Balusters for 36" Rail Height <i>20 pack</i>	XXTA30RBK	WT
ALUM	Round Aluminum Balusters Includes 20 round aluminum balusters.	n/a	Balusters for 42" Rail Height 20 pack	XXTA36RBK	– BZ BK
	Glass Panel		for 36" Rail Height	To source your infill	panel,
	Glass Panel For use with Trex Transcend Glass Panel Infill Kit.	Horizontal	for 42" Rail Height	visit glass.trex.c	

Dimensions above are nominals. See below for actuals and metrics.

Composite 36": 1.418 in x 1.418 in x 30.375 in (36 mm x 36 mm x 771 mm) Composite 42": 1.418 in x 1.418 in x 36.375 in (36 mm x 36 mm x 923 mm) Aluminum 36": .75 in x 30.25 in (19 mm x 768 mm) Aluminum 42": .75 in x 36.25 in (19 mm x 920 mm)

HOW MANY BALUSTERS DO YOU NEED TO COMPLETE A RAILING SECTION?

BALUSTER TYPE	6' SECTION	8' SECTION
Square composite Horizontal	13	18
Square composite Stair	11	15
Round aluminum Horizontal	15	20
Round aluminum Stair	12	16

APPROXIMATE LENGTH OF BALUSTER BY APPLICATION.	SIGNA	ATURE	TRANS	SCEND	SEL	ЕСТ
AFFLICATION.	36"	42"	36"	42"	36"	42"
Round Aluminum	33.485	39.485	30.250	36.250	32.000	38.000
Round Pinned Aluminum	31.406	37.406	_	-	-	_
Square Aluminum	33.485	39.485	-	-	-	-
Square Pinned Aluminum	31.406	37.406	_	-	-	_
Square Composite	-	-	30.375	36.375	32.000	38.000

TREX TRANSCEND RAILING

5 ACCESSORY INFILL KITS

	COMPONENT	ORIENTATION	DIMENSIONS	ITEM #	COLORS
ШШ	Square Composite Baluster Infill Kit	Horizontal	6' Accessory Infill Kit	XXSQHIK06	
P O S I	Includes 2 baluster spacers, adjustable foot block	Honzontai	8' Accessory Infill Kit	XXSQHIK08	WT BK GP
Σ 0 0	and mounting hardware.	Stair	6' Accessory Infill Kit	XXSQSIK06	RS TH VL
	664	Stdll	8' Accessory Infill Kit	XXSQSIK08	
_	Round Aluminum Baluster Infill Kit Includes 2 baluster spacers, adjustable foot block and mounting hardware.	Horizontal	6' Accessory Infill Kit	XXRDHIK06	
		Holizolitai	8' Accessory Infill Kit	XXRDHIK08	WT BK GP
		Stair	6' Accessory Infill Kit	XXRDSIK06	RS TH VL
4			8' Accessory Infill Kit	XXRDSIK08	
GLASS	Glass Panel Infill Kit Includes panel support moldings, adjustable foot block and mounting hardware.	Horizontal	6' Accessory Infill Kit	XXGLIK06	WT BK GP RS TH VL

Dimensions above are nominals. See below for actuals and metrics.

6': 67.5 in (171 cm) 8' : 91.5 in (232 cm)

TREX TRANSCEND RAILING

ACCESSORIES

COMPONENT		DESCRIPTION	ORIENTATION	ITEM #	COLORS	
Trex Transcend Bracket Templates Includes 1 reusable template.	32 2	Reusable template to simplify bracket placement when installing Trex Transcend Railing with 4" x 4" Trex Composite Post Sleeves.	Horizontal	TSCTEMP4X4SLEEVE	n/a	
		Use to reinforce the rail; required for every Trex composite rail section.	n/a	XXFTBLKPC	WT BK GP RS TH VL	
Mounting Hardware for Cut Rails Includes 2 Crown top rail gaskets, 4 Universal		The perfect solution for any installation that requires making	Horizontal	XXHZACCYKIT	WT BK GP	
top/bottom rail gaskets, 4 RSB rail brackets, 8 rail-to-bracket fasteners and 8 rail-to-post fasteners.	*	two railing sections from one kit.	Stair	XXSTACCYKIT	RS TH VL	
Transcend RSB Bracket Pack	*	Use this with mounting hardware	Horizontal	TSHBRACKET		
Includes RSB rail brackets, rail-to-bracket fasteners and rail-to-post fasteners.	*	kit without the gaskets.	Stair	TSSBRACKET	n/a	
0° Rail Gasket Pack Includes 2 Crown top rail		Gasket pack for Trex Transcend railing installed at a 0° angle off	Horizontal	XX00HGASK	WT BK GP	
gaskets and 4 Universal top/bottom rail gaskets.	WA	the post. Hardware not included.	Stair	XX00SGASK	RS TH VL	
22.5° Rail Gasket Pack Includes 2 Crown top rail gaskets and 4 Universal top/bottom rail gaskets.	THE PARTY	Gasket pack for Trex Transcend railing installed at a 22.5° angle off the post. Hardware not included.	Horizontal	XX22HGASK	WT BK GP RS TH VL	
45° Birdsmouth Gasket Pack Includes (4) 45° adapters for RSB Rail Brackets, 2 Crown top rail gaskets and 4 Universal top/bottom rail gaskets.	\cap	For 4" x 4" post. Bracket adapter pack for Trex Transcend railing installed at a 45° angle off the post. Hardware not included.	Horizontal	XX45RSBADAPK	WT BK GP RS TH VL	
45° Gasket Pack Includes 2 Crown top rail gaskets and 4 Universal top/bottom rail gaskets.	(AV	For 6" x 6" post. Bracket adapter pack for Trex Transcend railing installed at a 45° angle off the post. Hardware not included.	Horizontal	WT45HGASK	WT	

3 RAIL KITS

	COMPONENT	ORIENTATION	DIMENSIONS	ITEM #	COLORS
	Classic Rail & Round Aluminum		6' x 36" Classic Rail & Baluster Kit	WTRD0636HSELKFS	
	Baluster Kit Includes top rail, bottom rail, round		8' x 36" Classic Rail & Baluster Kit	WTRD0836HSELKFS	
	aluminum balusters, adjustable foot block and hardware pack. Color option indicates Classic White rails.	Horizontal	6' x 42" Classic Rail & Baluster Kit	WTRD0642HSELKFS	
S	Round aluminum balusters come in Charcoal Black.		8' x 42" Classic Rail & Baluster Kit	WTRD0842HSELKFS	WT
STER			6' x 36" Classic Rail & Baluster Kit	WTRD0636SSELKFS	
ALU		Stair	8' x 36" Classic Rail & Baluster Kit	WTRD0836SSELKFS	
B S			8' x 42" Classic Rail & Baluster Kit	WTRD0842SSELKFS	
∩ N I W	T-Rail & Round Aluminum Baluster Kit Includes top rail, bottom rail, round aluminum balusters, adjustable foot block and hardware pack. Color option indicates Classic White rails. Round aluminum balusters come in Charcoal Black.		6' x 36" T-Rail & Baluster Kit	WTRD0636HSELTRK	
ΓΩW		Horizontal	8' x 36" T-Rail & Baluster Kit	WTRD0836HSELTRK	WT
AI			6' x 42" T-Rail & Baluster Kit	WTRD0642HSELTRK	
			8' x 42" T-Rail & Baluster Kit	WTRD0842HSELTRK	
		Stair	6' x 36" T-Rail & Baluster Kit	WTRD0636SSELTRK	
	See. N		8' x 36" T-Rail & Baluster Kit	WTRD0836SSELTRK	
	125		8' x 42" T-Rail & Baluster Kit	WTRD0842SSELTRK	
E R S	T-Rail & Square Composite		6' x 36" T-Rail & Baluster Kit	WTSQ0636HSELTRK	_
L S	Baluster Kit Includes top rail, bottom rail, square	Horizontal	8' x 36" T-Rail & Baluster Kit	WTSQ0836HSELTRK	_
ALU	composite balusters, adjustable foot block and hardware pack.	TIONZONIA	6' x 42" T-Rail & Baluster Kit	WTSQ0642HSELTRK	
В Ц	Color option indicates Classic White rails and square composite balusters.		8' x 42" T-Rail & Baluster Kit	WTSQ0842HSELTRK	WT
O S I T	1		6' x 36" T-Rail & Baluster Kit	WTSQ0636SSELTRK	
O d M	A SAL	Stair	8' x 36" T-Rail & Baluster Kit	WTSQ0836SSELTRK	
0 0	1000		8' x 42" T-Rail & Baluster Kit	WTSQ0842SSELTRK	

See below for actuals and metrics.

6' x 36": 72 in x 36 in (182 cm x 914 mm) 6' x 42": 72 in x 42 in (182 cm x 106 cm)

8' x 36": 96 in x 36 in (243 cm x 914 mm) 8' x 42": 96 in x 42 in (243 cm x 106 cm)

XX=COLOR PREFIX WT Classic White

XX=COLOR PREFIX

TREX SELECT RAILING

TREX SELECT RAILING

ACCESSORIES

COMPONENT	DESCRIPTION	ORIENTATION	ITEM #	COLORS
Mounting Hardware for Cut Classic Rails	Use to mount 1 section of Select Classic Rail. The perfect solution for any installation	Horizontal	BKENHZBKT	- ВК
Includes 8 bracket-to-post fasteners, 12 bracket-to-rail fasteners and 4 railing brackets.	that requires making two railing sections from one kit.	Stair	BKENSTBKT	
Mounting Hardware for Cut T-Rails Includes 8 bracket to post	Use to mount 1 section of Select T-Rail. The perfect solution for any installation	Horizontal	PTRLHBKTKIT	
fasteners, 14 bracket to post fasteners, 2 top rail and 2 bottom rail brackets.	that requires making two railing sections from one kit.	Stair	PTRLSTBKTKIT	- WT
8' Aluminum Classic Rail Stiffener Includes 1 aluminum rail stiffener.	Use to strengthen and stabilize the 8' rail. IRC-compliant applications only. Compatible with top rail only.	n/a	SELALRAILSTIFFENER	n/a
8' Aluminum T-Rail Stiffener (IRC) Includes 1 aluminum rail stiffener.	Use to strengthen and stabilize the 8' rail. IRC-compliant applications only. Compatible with top T-rail only.	n/a	SELALTRAILSTIFFNR	n/a
Foot Block Includes 1 adjustable foot block.	Use to reinforce the rail; required for every Trex composite rail section.	n/a	XXFTBLKPC	WT BK GP RS TH VL
T-Rail 22.5° Left Bracket Pack Includes 4 bracket-to-post fasteners, 7 bracket-to-rail fasteners, 1 top rail and 1 bottom rail bracket.	Bracket pack for Select T-Rail railing installed at a 22.5° angle off the post. Hardware included.	n/a	TRL22LBKTKIT	WT
T-Rail 22.5° Right Bracket Pack Includes 4 bracket-to-post fasteners, 7 bracket-to-rail fasteners, 1 top rail and 1 bottom rail bracket.	Bracket pack for Select T-Rail railing installed at a 22.5° angle off the post. Hardware included.	n/a	TRL22RBKTKIT	WT
T-Rail 45° Birdsmouth Bracket Pack Includes 8 bracket-to-post fasteners, 4 bracket-to-rail fasteners, 1 top rail and I bottom rail bracket.	Bracket adapter pack for Select T-Rail railing installed at a 45° angle off the post. Hardware included.	n/a	TRLBMBKTKIT	WT

RAILING ENHANCEMENTS

OUTDOOR LIGHTING

COMPONENT	DIMENSIONS	ITEM #	COLORS
Flat Post Cap Light Includes LED Post Cap Light and 5.5' Male LightHub [*] Lead. Use with Trex 4" x 4" composite post sleeve.	4" x 4" LED Composite Post Cap Light Actual internal dimensions: 4.55 in x 4.55 in (115 mm x 115 mm)	XXSQLEDCAP4X4C	WT BK GP RS TH VL
Aluminum Post Cap Light Includes LED Aluminum Post Cap Light and 5.5' Male LightHub Lead. Use with Trex 2.5" x 2.5" Signature Aluminum Posts.	2.5" x 2.5" LED Aluminum Post Cap Light Actual internal dimensions: 2.6 in x 2.6 in (66 mm x 66 mm)	XXALCAPLED25	WT BZ BK
Aluminum Deck Rail Light Includes LED Deck Rail Light and 5.5' Male LightHub Lead.	LED Deck Rail Light Actual dimensions: 2.75 in (69 mm)	XXLAMPLEDC	WT BZ BK
Aluminum Wedge Deck Rail Light Includes LED Wedge Deck Rail Light and 5.5' Male LightHub Lead.	LED Deck Rail Light Actual dimensions: 1.875 in x 3 in (47 mm x 76 mm)	XXALPOSTLAMPLED	WT BZ BK
Aluminum Stair Riser Light Includes 4 LED Stair Riser Lights and 5.5' Male LightHub Lead.	Stair Riser Lights Actual dimensions: 1.25 in (31 mm)	XXRISERLED4PKC	WT BZ BK
Recessed Deck Light Includes 4 LED Recessed Lights and 5.5' Male LightHub Lead.	Recessed Deck Lights Actual dimensions: 1 in (25 mm)	RECESSLED4PKC	n/a

XX=COLOR PREFIX Composite: WT Classic White BK Charcoal Black GP Gravel Path RS Rope Swing TH Tree House VL Vintage Lantern Aluminum: WT Classic White BZ Bronze BK Charcoal Black

XX=COLOR PREFIX

RAILING ENHANCEMENTS

OUTDOOR LIGHTING ACCESSORIES

COMPONENT	DIMENSIONS	ITEM #	COLORS
Transformer with Timer	8.3A, 100W Dimmable Transformer <i>Output Voltage: 12VDC</i>	83DLTRANSFORMERCC	n/a
photo-activated timer and 20' LightHub wire extension cable.	2.5A, 30W Transformer <i>Output Voltage: 12VDC</i>	25DLTRANSFORMER	1/4
Multizone Transformer Adapter Splits the Transformer ports for multi-zone installs.	n/a	DL5TFSPLIT1PK	n/a
Dimmer Includes single channel with remote.	n/a	DLDIMMER	n/a
Wifi Lighting Controller	n/a	DLWiFiC	n/a
Forstner Bit Includes 6 bits.	Forstner Bit — 6 pack Actual dimensions: 1 in (25 mm)	DLBIT6PK	n/a
3-Way Splitter	n/a	DL3SPLIT6PK	n/a
6-Way Splitter	n/a	DL6SPLIT4PK	n/a
Wire Extension Cable	5' (1.52 m) Wire Extension Cable	DL5FTWR4PK	
	10' (3.04 m) Wire Extension Cable	DL10FTWR4PK	
6	20' (6.09 m) Wire Extension Cable	DL20FTWR4PK	n/a
	40' (12.19 m) Wire Extension Cable	DL40FTWR2PK	
	60' (18.28 m) Wire Extension Cable	DL60FTWR1PK	
20' Transformer Wire	20' (6.09 m) Wire Cable	DL20FTWRTF1PK	n/a
Female-to-Female Adapter	n/a	DLFADAP6PK	n/a

RAILING ENHANCEMENTS

ADA HANDRAIL

COMPONENT	DESCRIPTION	ITEM #	COLORS
Hand Rail	Install to create a continuously graspable 8' rail. <i>Actual dimensions:</i> 1.375 in x 96 in (34 mm x 243 cm)	XXALADARAIL8	WT BZ BK
Wall Return 90°	Termination bracket for ADA installation.	XXALADA90WR2G	WT BZ BK
Wall Mount	Supports the rail as it spans past posts to create a continuously graspable rail.	XXALADAWMNT2G	WT BZ BK
Corner Mount	Mount to the inside corner of a post to create a turn on a landing.	XXALADAICORNER2G	WT BZ BK
Post Return ("Candy Cane")	Allows installations to terminate back into the top and/or bottom post.	XXALADA180CCANE	WT BZ BK
5° Elbow	Use for wheelchair ramps; allows the 180° "Candy Cane" to be installed parallel to the ground. Match the angle of stairs to the angle of this elbow.	XXALADA05ELB	WT BZ BK
31° Elbow	Use with 180° "Candy Cane". Needed to make sure the termination is parallel to the ground. Match the angle of stairs to the angle of this elbow.	XXALADA31ELB	WT BZ BK
34° Elbow	Use with 180° "Candy Cane". Needed to make sure the termination is parallel to the ground. Match the angle of stairs to the angle of this elbow.	XXALADA34ELB	WT BZ BK
36° Elbow	Use with 180° "Candy Cane". Needed to make sure the termination is parallel to the ground. Match the angle of stairs to the angle of this elbow.	XXALADA36ELB	WT BZ BK

RAILING ENHANCEMENTS

ADA HANDRAIL

COMPONENT		DESCRIPTION	ITEM #	COLORS
90° Inside/Outside Elbow	>	Use on turns inside stair landings or used in creative ways to create railing terminations.	XXALADA90ELB2G	WT BZ BK
ADA Adjustable Elbow	700	Use with 180 degree "Candy Cane" to ensure termination is parallel to the ground. Use in other unique ways to create railing terminations.	XXALADAADJELB	WT BZ BK
Straight 4" Internal Connector	0	Use where two hollow pieces come together. Collar is included to ensure a smooth transition between pieces.	XXALINTCONN	WT BZ BK
Inline Rail Termination Adapter	*	The inline bracket is used for straight-line terminations such as into a post or a wall.	XXALADAINLINE	WT BZ BK
Rail End Cap	61	Aluminum end cap used to cover up the hollow handrail at the end of termination.	XXALADACAP	WT BZ BK
Aluminum Collar	00	Use as needed to ensure all gaps are covered.	XXALADACLR	WT BZ BK




Our ADA-compliant handrail system uses multiple components to create a continuously graspable handrail.

- 1 Hand Rail
- 2 Wall Mount
- **3** Aluminum Collar
- **4** Post Return (Candy Cane)
- 5 Wall Return 90°

RAILING ENHANCEMENTS

GATES



DIMENSIONS	ITEM #	COLORS	
Rail Height, adjustable up to wide opening al dimensions: 120 cm x 914 mm	XX36SQADJGATE	WT	
Rail Height, adjustable up to wide opening al dimensions: 120 cm x 106 cm	XX42SQADJGATE	BK	
Rail Height, adjustable up to wide opening al dimensions: 120 cm x 914 mm	XX36RDADJGATE	WT BZ	
Rail Height, adjustable up to wide opening al dimensions: 120 cm × 106 cm	XX42RDADJGATE	BK	
dware Pack	BKGATEHW	вк	



TREX® RAILING AND ANCILLARY PRODUCTS LIMITED WARRANTY

Trex Company, Inc. (hereinafter "Trex") warrants to the original end-use purchaser ("Purchaser") that, for the applicable Warranty Period set forth in Table I below, when properly installed used and maintained under normal use and service conditions and in accordance with Trex's written instructions, Trex® product set forth in Table I below (the "Product") shall be free from material defects in workmanship and materials, and shall not split, splinter, rot or suffer structural damage from termites or fungal decay.

Residential/Commercial Application: For purposes of this warranty, a "residential application" shall refer to an installation of the Product on an individual residence. and a "commercial application" shall refer to any installation of the Product other than on an individual residence.

Term of Limited Warranty: The term of this Limited Warranty for a Product (the "Warranty Period") begins on the date of original purchase and shall be equal to the number of years set forth next to such Product in Table I below.

IN IDEE I		
Product	Residential Warranty Period	Commercial Warranty Period
Signature® Railing	25 Years	25 Years
Transcend® Railing, Select® Railing, Enhance® Railing, Trex® Fencing, and TrexTrim™	25 Years	10 Years
DeckLighting [™] (LEDs and Housings)	7 Years	7 Years
DeckLighting" (Transformer, Timer, Dimmer, WiFi Controller)	3 Years	3 Years

Transferability: With respect to a residential application, this warranty may be transferred one (1) time, within the five- (5) year period beginning from the date of original purchase by the Purchaser, to a subsequent buyer of the property upon which the Product was originally installed. With respect to a commercial application, this warranty is freely transferable to subsequent buyers of the property upon which the Product was originally installed.

EXCLUSIONS FROM WARRANTY COVERAGE

Notwithstanding the foregoing, (a) the warranty for Trex[®] DeckLighting[™] Products is valid only in each case provided that a Trex transformer is used (with no warranty on any components if a Trex transformer is not used), and any other DeckLighting™ parts or accessories not listed in Table I above shall not be warranted; (b) this warranty shall not apply to any Trex products not listed in Table I, including, but not limited to Trex decking products, Trex cladding products, Trex fascia products, and Trex fasteners (which each have separate warranties), and (c) with respect to installations where the atmosphere is influenced by a body of salt water (or other contaminant conditions), failure to adhere to the cleaning guidelines available at www.trex.com will void this warranty with respect to any condition resulting from such failure.

The Products must be stored, handled, installed, used and maintained in accordance with instructions provided by Trex, and this Limited Warranty is conditioned upon compliance with all such instructions. Copies of Trex's Installation Guides, Technical Information and Care and Cleaning Guides are available from Trex at the address listed below. The materials may also be obtained on Trex's website at trex.com.

Any information or suggestion by Trex with respect to the Products concerning applications, specifications or compliance with codes and standards, including building or safety codes, is provided solely for Purchaser's convenient reference and is made without any representation as to accuracy or suitability. Purchaser must verify and test the suitability of any information with respect to the Products for Purchaser's specific application.

Trex does not warrant against and is not responsible for any condition attributable to: (1) improper installation of Product and/or failure to abide by Trex's installation guidelines, including but not limited to improper gapping; (2) use of Product beyond normal use and service conditions, or in an application not recommended by Trex's guidelines and local building codes; (3) movement, distortion, collapse or settling of the ground or the supporting structure on which Product is installed; (4) any act of God (such as flooding, hurricane, earthquake, lightning, etc.), environmental condition (such as air pollution, mold, mildew, etc.), staining from foreign substances (such as dirt, grease, oil, etc.), or normal weathering (defined as exposure to sunlight, weather and atmosphere which will cause any colored surface to gradually fade, chalk, or accumulate dirt or stains); (5) variations or changes in color of Product; (6) improper handling, storage, abuse or neglect of Product by Purchaser, the transferee or third parties; or (7) ordinary wear and tear.

PROCEDURE FOR MAKING A CLAIM UNDER THIS LIMITED WARRANTY

To make a claim under this Limited Warranty, Purchaser, or the transferee, shall send to Trex, within the Warranty Period referred to above, a written description and photographs of the claimed defect and proof of purchase, to the following address:

Trex Company, Inc. **Customer Relations** 160 Exeter Drive Winchester, VA 22603-8605

Upon confirmation by an authorized Trex representative of a valid claim hereunder, Trex's sole responsibility shall be, at its option, to either: (a) replace the affected Product with new Product in an amount equal to the amount of defective material; or (b) refund the portion of the purchase price paid by Purchaser for such affected Product (not including the cost of its initial installation). Replacement Products will be as close in color, design, and quality to the original Products as reasonably possible, in Trex's discretion and determination, but Trex does not guarantee an exact match as colors and designs may change and Trex's obligation as to replacement shall further be limited to replacement with the styles and colors of the Product that are available at the time of the replacement

THE REMEDIES STATED IN THIS PARAGRAPH ARE PURCHASER'S SOLE AND EXCLUSIVE REMEDIES FOR ANY PRODUCT THAT FAILS TO CONFORM TO THIS LIMITED WARRANTY

If a valid warranty claim hereunder is made during year eleven (11) or any year thereafter through the expiration of the applicable Warranty Period after the original purchase, recovery will be prorated in accordance with Table II, below, If Trex is providing replacement materials, it may elect to replace the percentage listed in Table II, below, of Product otherwise meeting the requirements for a claim, or if it is refunding the purchase price, it may elect to refund the percentage listed below in Table II of the purchase price of Product otherwise meeting the requirements for a claim.

TABLE II

Year of Claim	Recovery
11	80%
12	80%
13	80%
14	60%
15	60%
16	60%
17	40%
18	40%
19	40%
20	20%
21	20%
22	20%
23	10%
24	10%
25	10%



MADE BY TREX IN CONNECTION WITH THESE PRODUCTS. TREX DOES NOT MAKE ANY OTHER WARRANTIES. IMPLIED OR EXPRESS AND DISCLAIMS ALL OTHER WARRANTIES INCLUDING BUT NOT LIMITED TO ANY IMPLIED WARRANTY OF MERCHANTABILITY OR FITNESS FOR A PARTICULAR PURPOSE. TREX'S SOLE OBLIGATION UNDER THIS LIMITED WARRANTY SHALL BE, AT ITS OPTION, REPLACEMENT OF NON-CONFORMING PRODUCTS OR A REFUND OF THE PURCHASE PRICE, AS DESCRIBED ABOVE. PURCHASER ASSUMES ALL RISK WHATSOEVER AS TO THE RESULT OF THE USE OF THE PRODUCTS PURCHASED. WHETHER USED SINGULARLY OR IN COMBINATION WITH ANY OTHER PRODUCTS OR SUBSTANCES.

THIS LIMITED WARRANTY SHALL NOT COVER AND TREX SHALL NOT BE RESPONSIBLE FOR COSTS AND EXPENSES INCURRED WITH RESPECT TO THE REMOVAL OF DEFECTIVE PRODUCT OR THE INSTALLATION OF REPLACEMENT MATERIALS, INCLUDING BUT NOT LIMITED TO LABOR AND FREIGHT.

No person or entity is authorized by Trex to make and Trex shall not be bound by any statement or representation as to the quality or performance of Product other than as contained in this Limited Warranty. This Limited Warranty may not be altered or amended except in a written instrument signed by Trex and Purchaser.

TO THE FULLEST EXTENT PERMITTED UNDER THE LAW, UNDER NO CIRCUMSTANCES WILL TREX BE LIABLE FOR ANY SPECIAL, INDIRECT, INCIDENTAL, CONSEQUENTIAL, RELIANCE, STATUTORY, SPECIAL, PUNITIVE OR EXEMPLARY DAMAGES, INCLUDING, BUT NOT LIMITED TO, LOST PROFITS, LOSS OF USE, LOSS OF TIME, LOSS OF REVENUES, INCONVENIENCE, LOSS OF BUSINESS OPPORTUNITIES, OR DAMAGE TO GOOD WILL OR REPUTATION DAMAGES, WHETHER SUCH DAMAGES ARE SOUGHT IN CONTRACT, IN TORT (INCLUDING BUT NOT LIMITED TO NEGLIGENCE AND STRICT LIABILITY) OR OTHERWISE, EVEN IF ADVISED OF THE POSSIBILITY OF SUCH DAMAGES OR SUCH DAMAGES COULD HAVE BEEN REASONABLY FORESEEN, IN CONNECTION WITH, ARISING OUT OF, OR AS A RESULT OF, THE SALE, DELIVERY, INSTALLATION, USE OR LOSS OF USE OF THE PRODUCTS SOLD HEREUNDER. OR FOR ANY LIABILITY OF PURCHASER TO ANY THIRD PARTY WITH RESPECT THERETO AND TREX'S LIABILITY FOR NON-PERSONAL INJURY CLAIMS WITH RESPECT TO DEFECTIVE PRODUCT SHALL IN NO EVENT EXCEED THE REPLACEMENT OF SUCH PRODUCT OR REFUND OF THE PURCHASE PRICE, AS DESCRIBED ABOVE.

Some States or Provinces do not allow the exclusion or limitation of incidental or consequential damages, so the above limitation or exclusion may not apply to you. This Limited Warranty gives you specific legal rights, and you may also have other rights that vary from State to State or Province to Province.

Copyright © 2023 Trex Company, Inc.

Ready to build?

GET STARTED WITH OUR HELPFUL TOOLS



NEED A TREXPRO[®] BUILDER? Find a local, pre-approved contractor at trex.com/findapro



NEED A TREX DEALER? Find nearby retailers at trex.com/locations



NEED SPARE OR REPLACEMENT PARTS? Order them at **trex.com/shop**

Г	 -
	 _
	 =
	 =

NEED INSTALLATION INSTRUCTIONS? Download them at trex.com/literature



NEED TO VISUALIZE IT? Download the Trex AR Visualizer App



WANT TO SEE IT IN 3D? Discover the possibilities at trex.com/deckdesigner



NEED ANSWERS OR GUIDANCE? Call our Customer Experience Center at 1-800-BUY-TREX

Universal Fastener Installation Tool

Install a screw-free deck more easily and with more accuracy, all in half the time. Available at trex.com/shop





For a chance to be featured in our Instagram feed, share your photos with **#trexrailing** and tag @TrexCompany





osts: Signature in BK uil kit: Signature Glass in BK





Engineering What's Next in Outdoor Living[®]

DECKING | RAILING | LIGHTING | FASCIA KITCHENS | FURNITURE | PERGOLA | DRAINAGE SPIRAL STAIRS | CORNHOLE | LATTICE CLADDING | HIDDEN FASTENERS | FENCING

Visit trex.com or call 1-800-BUY-TREX



© 2023 Trex Company, Inc. All rights reserved. Trex®, the Trex logo, Trex Signature®, Trex Transcend®, Trex Select®, Trex® OutdoorLighting", Trex LightHub® and Trex Pro® are either federally registered trademarks, trademarks or trade dress of Trex Company, Inc., Winchester, Virginia or its licensees.